

Key Happenings for Term 1

So far...

Team Leadership workshop

Design Thinking Workshop

Poly Open House (TP)

CNY Celebrations

Project Work Learning **Journeys**

▼ Total Defence Day

Weighted Assessment 1 (WA1)







Sec 2 – A Year of <u>Choices</u> & <u>Responsible</u> Decision Making

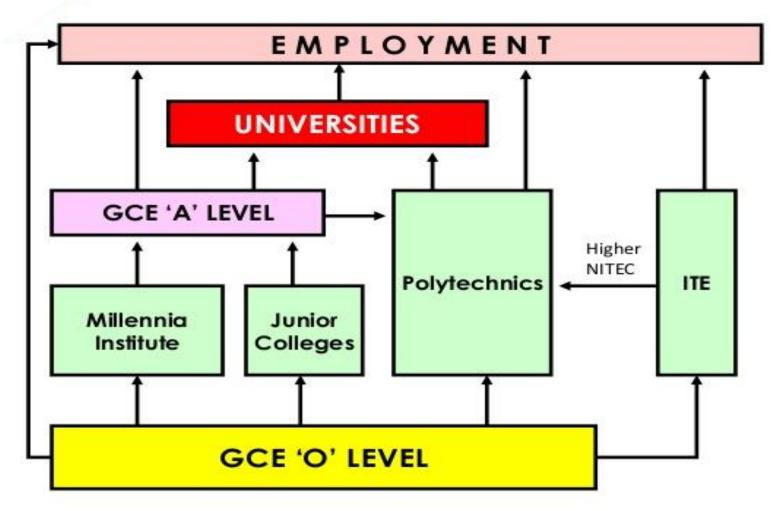




What is the difference between Junior College and Polytechnic education?

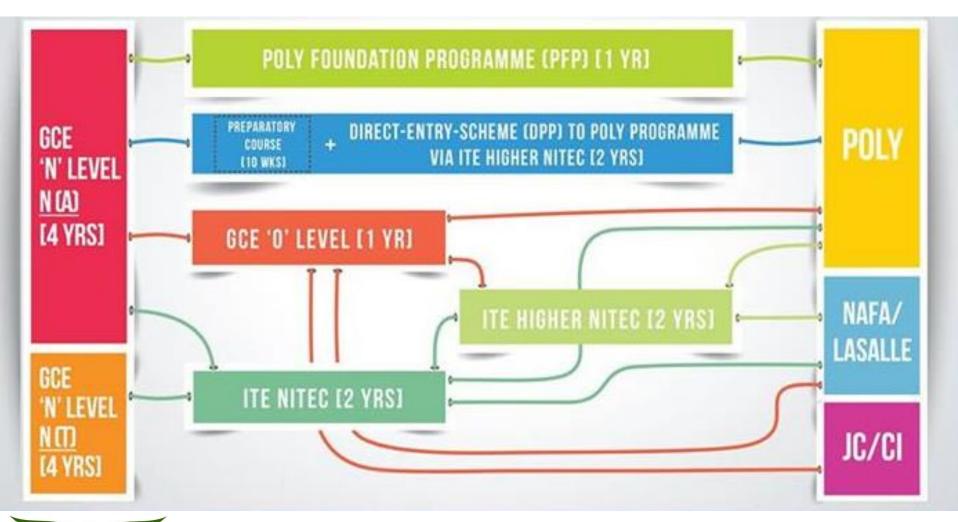
Junior College	Polytechnic
More academic approach	 More career/industry oriented approach
 Going deeper into a few core subjects 	 Practical, hands on, project based approach
Learning is more conceptual	 More application based on industry/career of choice
 More structure and routine in a school setting 	 More independence, self- directedness
 Graduate with A levels that prepares you for University 	 Graduate with a diploma that prepares you for the workforce

Pathways (Express Stream)





Pathways (Normal Stream)



L1R5 Aggregate Score at Junior Colleges

LIND Aggregate Score at Julior Colleges				
Junior College	Arts	Science / IB		
Raffles Institution	6	5		
Hwa Chong Institution	6	5		
Anglo-Chinese School (Independent)	_	5		
Nanyang JC	7	6		
Victoria JC	8	6		
National JC	8	7		
St Joseph's Institution	_	7		

Anglo-Chinese JC

Eunoia JC

Dunman High School / River Valley High School

Temasek JC

St. Andrew's JC

Anderson Serangoon JC

Catholic JC / Tampines Meridian JC

Jurong Pioneer JC

Yishun Innova JC

Examples of Selected Courses in Polytechnics

urses	Polytechnics	2020 Cut-off I
		ELR2B2

NP, RP, SP

NP, TP

NP, SP, NYP

NP, RP

TP

NP, SP, NYP, TP

RP, TP

SP, TP

TP, NP

NYP

7 - 12

7 - 9

7-11

10 - 17

5-12

5 - 11

8-16

7-13

5-16

5-14

Cou

Biomedical Science

Psychology Studies

Banking & Finance

Mass Communication

Law and Management

Accountancy & Finance

Aviation Management

Chemical Engineering

Education

Early Childhood Development &

Sport & Wellness Management

How is the school helping you in your streaming year?

- Educational and Career Preference survey
- Explore post-secondary institutions
- Educational & Career Guidance
- Access to ECG counsellor



How can your child prepare themselves?

1) Know Their End Goal

2) Set High Expectations

3) Keep Working Hard



1) Know Your End Goal

Questions to consider:

- Where do you want to go JC/ Poly / ITE ?
- What is the cut-off point? What criteria for the course? Any subject requirements?
- What subject combination do you want to opt for?

THINK AHEAD IT IS YOUR FUTURE!

2) Set High Expectations

- Target Setting
 - Set clear targets for yourself
 - Devise strategies to achieve your targets
 - Be disciplined and motivated to achieve your goals



3) Keep Working Hard

- Consistent work
 - Note-taking
 - Homework
 - Projects/Coursework
 - Revision



"Homework is habit-forming and if you do not develop it very early on, you may not be able to develop it in the later years... By looking at culture as a set of practices, it gives you a point of intervention."

"Successful students see homework as a daily routine," Mr Coutts-Trotter told The Sydney Morning Herald.

"They have a desk of their own and a school and family that help them develop scholarly routines. Visiting libraries regularly is another thing successful students do."

How can parents help your child in this streaming year?

Child





Parents



School



School-Home Collaboration

You are the most important people in your child's life – Influence them

Encourage your child to practice the 3As:

- Attendance be <u>present</u> & <u>punctual</u> for school (reporting time 7:30 am)
- Attention monitor that he/she eats well and sleeps early so that he/she can focus on learning in class. Get rid of <u>distractions</u>!
- Attitude develop self-discipline and consistency (do homework, revise regularly, create study plan, submit assignments on time)

Objectives of Subject Combination Streaming

 To provide Changkateers the opportunity to study the subjects that they are best at (Ability Driven)

 To provide Changkateers the avenue of choice to study subjects they are keen to pursue (Choice Driven)

 To provide Changkateers with subject combinations that will allow them to progress to a suitable post secondary institution (Progression Driven)



Guiding Principles Of Subject Combination Streaming

- MERIT
- CHOICE
- AVAILIBILITY OF RESOURCES
- Admission to any subject combination is based on relative merit versus other students who chose that particular combination
- If any combination is oversubscribed, students who have performed better will be given priority



* Note: subject combinations are tentative and subject to changes. For reference only.

Subject Combinations 2021 (Express)

Points to consider when choosing a subject combination

Proficiency

1.How does the chosen subject combination play up to their strengths, interests, learning styles and passions?

2. Will the combination they have selected prepare them for their career aspirations?



Practicality

1. What are the entry requirements of the course they are applying for?

2.Do their results meet the cut-off or minimum entry requirement for their desired course?



Progression Opportunities

1. What will their qualifications allow them to do after graduation?

2. What is the industry outlook for the course of their choice?



Parents

What kind of guidance, perspective or support can you provide them to help them make a more informed choice?

Peers

Don't follow friends blindly. Their passions, strengths and interests may be different. Hence the subject combination they select might not be the best fit for you.

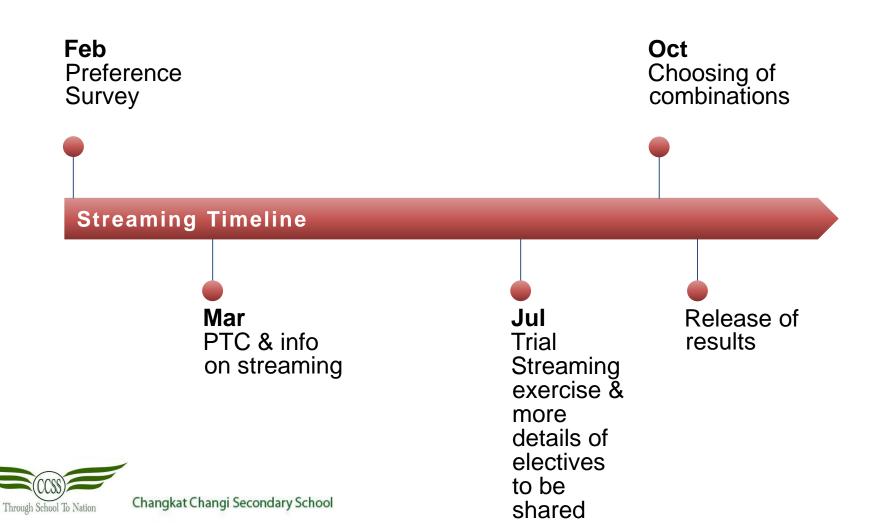
Plan

1.Plan ahead, where do they see themselves after graduation?

2. What actions can they take to increase the likelihood of reaching their goals?



Timeline



Sec 2 Assessment Weightings and Modes

	SEMESTER 1		SEMESTER 2	
	Term 1	Term 2	Term 3	Term 4
Weighting	15% [WA]	15% [WA]	15% [WA]	55% [EOY]

WA - A weighted assessment (WA) refers to an assessment for which scores attained count towards the subject grade. It can be class test, performance task, portfolio, practical test or alternative assessments such as group projects, presentation etc.

